RS Nationwide 2019

Data Compromise Playbook for Tax Practitioners

> SA Carlos L. Ramón Internal Revenue Service Criminal Investigation



Investigate criminal violations of the IRC and related financial crimes
Foster confidence in the tax system and law compliance

ation





Why a tax professional need a cyber security plan?

https://www.youtube.com/watch?v=IEZrN2ThoB4





Background

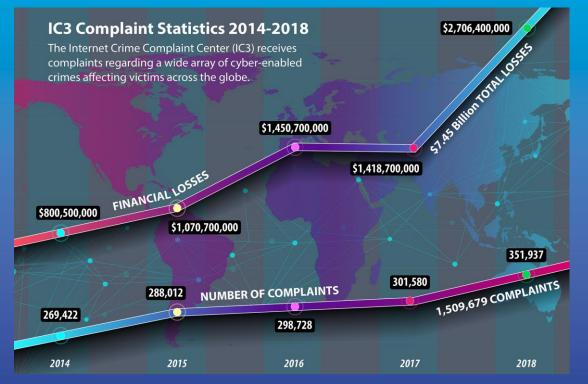
 NIST Cybersecurity Framework
 IRS Publication 4557- Safeguarding Taxpayer Data
 It's the law- FTC- Safeguard Rule

Safeguarding Client Data

Federal Laws Apply to Preparers:

- Gramm-Leach-Bliley Act, the "Safeguards Rule" requires you to ensure the security and confidentiality of customer records and information.
- Gramm-Leach-Bliley Act, the "Financial Privacy Rule" deals with privacy notices and information collection and sharing.
- Internal Revenue Code (IRC) imposed criminal and monetary penalties for knowingly or recklessly making unauthorized disclosures.

What is the Problem?



Source: FBI 2018 Internet Crime Report- IC3

Vationwide



Problem

 Business Email Compromises- BEC 2018- 20,373 Complaints \$1.2 billion in adjusted losses

• IRS- 118 incidents with over 88,374 TINs and over \$17M in revenue protected.

Source: 2018 Internet Crime Report- IC3 and DSL TIN Report

Problem

THIS DOMAIN HAS BEEN SEIZED

lax

ັດ

Nationwide

The domain for

xDedic

has been seized by the Federal Bureau of Investigation pursuant to a seizure warrant issued by the United States District Court for the Middle District of Florida under the authority of 18 U.S.C. § 981(b) as part of coordinated law enforcement action by:



What is the Dark Web?

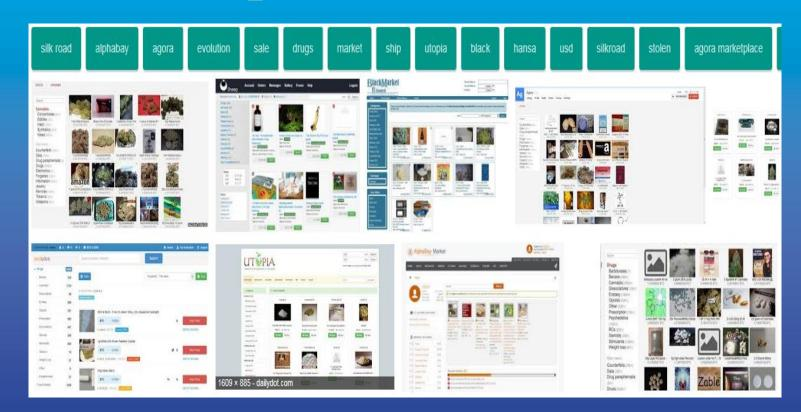
ന്

Nationwide





Examples of the Markets





NIST Cybersecurity Framework

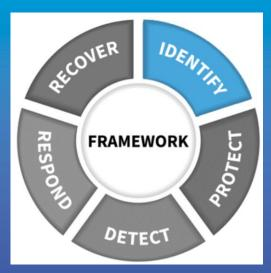
Five key pillars of the successful and holistic cybersecurity program





Tax Preparer guide

- Identify physical and software assets
- Identify cybersecurity policy







DE

DETECT

OTECT

Source: NIST-Small Business Information Security: The fundamentals



The Protect Function

- Establish a Data security protection plan CIA
- Manage Protective Technology
- Equipment





CIA

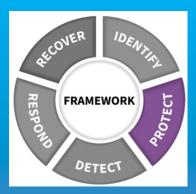
- **Confidentiality** protecting information from unauthorized access and disclosure.
- **Integrity** protecting information from unauthorized modification.
- **Availability** preventing disruption in how you access information.





Cybersecurity

- **Physical Security** e.g. using fences and locks;
- **Personnel Security** e.g. using background checks;
- Contingency Planning and Disaster Recovery how to resume normal operations after an incident, also known as Business Continuity Planning;
- Operational Security protecting business plans and processes, and
- **Privacy** protecting personal information.





Review internal controls

- Install anti-malware/anti-virus security software
- Use strong passwords, protect wireless devices
- Encrypt all sensitive files/emails
- Back up sensitive data to a safe (external source)
- Wipe clean or destroy old equipment
- Limit access to taxpayer data (need to know)







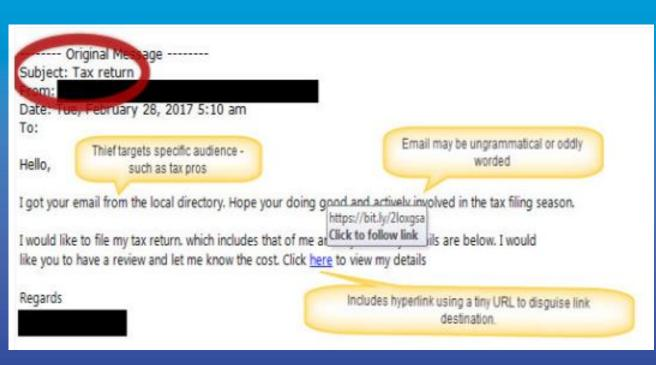
The Detect Function

- Implementing security continuous monitoring capabilities to monitor cybersecurity events
- Ensuring anomalies and events are detected, and their potential impact is understood
- Verifying the effectiveness of protective measures





Recognize a Phishing Scam







Ransomware



- Usually comes in the form of Phishing email and has attachments or links.
- Ransomware is a type of malware that restricts access to infected computers and requires victims to pay a ransom to regain access to their data
- Typical ransoms are in the range of \$100 -\$300, and are often demanded in the form of digital currency, such as Bitcoin



Ransomware

Wana

Wana Decrypt0r 2.0			×		
	Ooops, your files have been encrypted!	English			
1	not so enough time. You can decrypt some of your files for free. Try now by clicking <decrypt But if you want to decrypt all your files, you need to pay. You only have 3 days to submit the payment. After that the price will be d Also, if you don't pay in 7 days, you won't be able to recover your files for We will have free events for users who are so poor that they couldn't pay</decrypt 	Danish			
Payment will be raised on	How Do I Pay?	Finnish French German			
1/4/1970 00:00:00	Payment is accepted in Bitcoin only. For more information, click <about< th=""><th>Greek</th><th></th></about<>	Greek			
Time Left 00:00:00:00	GM1 from Monday to Friday.	Italian Japanese Korean Latvian Norwegian Polish			
	Once the payment is checked, you can start decrypting your files immedia	Romanian			
Your files will be lost on	Contact	Russian Slovak			
1/8/1970 00:00:00	If you need our assistance, send a message by clicking <contact us="">.</contact>	Spanish Swedish			
Time Left	We strongly recommend you to not remove this software, and disable you Vietnamese for a while, until you pay and the payment gets processed. If your anti-virus gets updated and removes this software automatically, it will not be able to recover your files even if you pay!				





- Cybercriminals are able to <u>identify</u> chief operating officers, school executives or others in position of authority (Social Engineering).
- Fraudsters mask themselves as executives or people in authoritative positions and send emails to payroll or human resources requesting copies of Forms W-2. (Grooming)
- Form W-2 contains the following (Exchange of Information)

Employment Identification Numbers (EIN) Social Security Numbers Income / Withholdings (Federal, State, Local) Address Retirement Plan Health Benefits Plan

ationwic





Business Email Compromise

-----Original Message-----From: Mickey Mouse <mk@mu.se> Sent: Tuesday, January 22, 2019 1:03 PM To: Minnie Mouse <minnie@realbusiness.org> Subject: Request

Hi Minnie,

I need you to email me 2018 W2s of all employees. How soon can you get me those?

Regards Mickey Mouse





Example: Warning Labels



From:		[mailto:		
Sent: Tuesd	ay, June 12, 20	018 2:01 AM		
То:	. <		>	
	1		_	

Subject: Final Reminder for Notice of Tax Overpayment

**** This is an EXTERNAL email. Exercise caution. DO NOT open attachments or click links from unknown senders or unexpected email. ****

1

Signs of a Breach- The Victim Experience



- Electronic Return Rejected (Paper Return)
- Verification Letters (5071C or 4883C)
- <u>https://www.irs.gov/individuals/irs-notice-or-letter-</u> <u>for-individual-filers</u> External
- Transcripts

lationwic

- Receipt of US Treasury Refund Check
- Receipt of Reloadable Prepaid Card
- Receipt of Refund Transfer Company Check



Respond

- Ensuring Response Planning processes are executed during and after an incident
- Managing Communications during and after an event
- Analyzing effectiveness of response activities





What to do after a tax professional data compromise



https://www.youtube.com/watch?v=9OPqsuG-jVQ

Source: IRS Pub 4557; www.nist.gov/cyberframework



Respond

FRAMEWORK DETECT

- Contact IRS Stakeholder Liaison When Compromise Detected
 - Stakeholder Liaison will refer Information within IRS (i.e. Criminal Investigations, Return Integrity & Compliance Services)

- Follow State Reporting Requirements (i.e. State Attorney General, State Consumer Protection Bureaus, State Police)
- Report Compromise to FBI, US Secret Service, Federal Trade Commission

Source: IRS Pub 4557; www.nist.gov/cyberframework



Respond



- Contact experts:
 - Security expert to determine the cause and scope of the breach, to stop the breach and to prevent further breaches from occurring.
 - Insurance company to report the breach and to check if your insurance policy covers data breach mitigation expenses.



•

IRS Security Summit

FRAMEWORK DETECT

The Security Summit has launched a campaign aimed at increasing awareness among tax professionals: Protect Your Clients; Protect Yourself. This is a follow-up effort to the "Taxes. Security.
Together." public awareness campaign





Recover

- Ensuring the organization implements Recovery Planning processes and procedures
- Implementing improvements based on lessons learned
- Coordinating communications during recovery activities





Recover

RESPORT DETECT

- Update your IRS Stakeholder Liaison with developments;
- Review FTC's Data Breach Response: A Guide for Business
- Determine how the intrusion or theft occurred Develop a continuity plan.
- Make full backups of all business data and files. If you weren't doing it before the data loss, start as soon as your systems are clean.



Recover



- A routine backup means a data loss or ransomware attack (as well as a hurricane or flood) will not destroy all files.
- Encrypt backed up files.
- Consider a monthly backup schedule, or more often during the filing season.
- Backup files after completing a routine system scan.
- Use an external hard drive or cloud storage; encrypt files prior to uploading to the cloud.



NIST Cybersecurity Framework

Five key pillars of the successful and holistic cybersecurity program



IRS	Use the Safeguard Rule Checklist									
<u>ທ</u> ່	ONGOING	DONE	N/A	E	Employee Management					
×				8	and Training					
							Information Systems Information systems include network and software design, and information processing, storage, transmission, retrieval, and disposal. Here are some FTC suggestions on maintaining security throughout the life cycle of customer information, from data entry to data disposal:			
S Nationwide										
										Detecting and Managing
										System Failures Effective security management requires your company to deter, detect, and defend
Source: IRS Pub 4557								 against security breaches. That means taking reasonable steps to prevent a quickly diagnosing a security incident, and having a plan in place for response ffectively. Consider implementing the following procedures: Monitor the websites of your software vendors and read relevant industry publications for news about emerging threats and available defenses. 		



Sources

- Tax Tips (https://www.irs.gov/uac/irs-security-awareness-tax-tips) Safeguarding Taxpayer Data: Create Strong Passwords Protect Your Clients; Protect Yourself Tax Tip Number 8, January 25, 2017 What to Do If You Suffer a Data Breach or Other Security Incident Protect Your Clients; Protect Yourself Tax Tip Number 7, January 18, 2016 Safeguarding Taxpayer Data: Monitor Your EFIN for Suspicious Activity Protect Your Clients; Protect Yourself Tax Tip Number 6, January 11, 2017 Publications
 - Publication 4557, Safeguarding Taxpayer Data
 - Publication 4524, Security Awareness for Taxpayers
- **Related IRS.gov Resources**
 - Videos, alerts, fact sheets, news releases



Sources

Federal Trade Commission "Start With Security" https://www.ftc.gov/tips-advice/business-center/guidance/start-securityguide-business

Department of Commerce's National Institute of Standards and Technology (NIST)

Small Business Information Security: The Fundamentals <u>https://www.nist.gov/cyberframework</u>

https://www.cisecurity.org/critical-controls.cfm

Center for Internet Security (CIS)



Questions & Contact Information

Special Agent- Refund and Cyber Crimes Carlos L. Ramon (787)-625-6511 Carlos.ramon@ci.irs.gov