# PAYROLL POINTERS FOR FILERS OF FORMS W-2/W-3



SSA Regional Employer Services Liaison Officers www.ssa.gov/employer/wage\_reporting\_specialists.htm



# my Social Security

www.ssa.gov/myaccount



www.ssa.gov/retire

www.ssa.gov/applyfordisability/

# EMPLOYER SERVICES WELCOME PAGE



Home

**Employer W-2 Filing** 

Verify SSNs

Reconciliation

**Publications & Forms** 

#### Employer W-2 Filing Instructions & Information

#### **Register to Use Business Services Online**

You must register to use Business Services Online – Social Security's suite of services that allows you to file W-2/W-2Cs online and verify your employees' names and Social Security numbers against our records.

#### File W-2s/W-2Cs Online

This service offers fast, free, and secure online W-2 filing options to CPAs, accountants, enrolled agents, and individuals who process W-2s (the Wage and Tax Statement) and W-2Cs (Statement of Corrected Income and Tax Amounts).

#### **Verify Employees' Social Security Numbers**

The Social Security Number Verification Service allows employers to verify the names and Social Security numbers of current and former employees for wage reporting purposes only.

#### **Business Services Online**

By selecting this link, you can:

- Log In
- Register or;
- Complete Phone Registration

#### **Business Services Online (BSO)**

#### **Hours of Operation**

Monday - Friday: 5 AM - 1 AM ET

Saturday: 5 AM - 11 PM ET Sunday: 8 AM - 11:30 PM ET

**About W-2 Filing** 

## www.ssa.gov/employer

# **BSO WELCOME PAGE**



Home

**Business Services Online** 

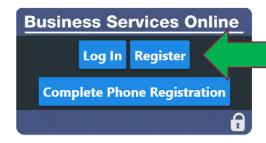
#### **Business Services Online**

#### Welcome

The Business Services Online Suite of Services allows organizations, businesses, individuals, employers, attorneys, non-attorneys representing Social Security claimants, and third-parties to exchange information with Social Security securely over the internet. You must register and create your own password to access Business Services Online.

The Complete Phone Registration Application option is provided to individuals who began their Business Services Online registration by phone and need to create a password.

Información para el Empleador en Español



#### **Business Services Online (BSO)**

**Hours of Operation** 

Monday - Friday: 5 AM - 1 AM ET

Saturday: 5 AM - 11 PM ET Sunday: 8 AM - 11:30 PM ET

- For Employers
- ♣ For Attorneys & Appointed Representatives
- Social Security Number Verification
  Services (SSNVS)

# **BUSINESS SERVICES ONLINE**



- Register for a User ID and password
- File W-2s
  - W-2 Online
  - W-2c Online
  - Test Wage File (AccuWage Online)
  - Upload Wage File
- Notices via e-mail
- Verify <u>Employee</u> Names and SSNs

# WHAT DO I DO FIRST?



- Register as an individual on behalf of the employer
- User ID
  - Electronic signature of person, not company, attesting to proper use of the service
  - Allows a person access to Business Services Online (BSO)
- Must use your BSO User ID issued by SSA, not your "my Social Security" username

# **REGISTRATION PROCESS**



- Provide registration information (you the user)
- Choose your own password
- Receive your User ID
- Choose your role(s)
- Employer information
- Notices
  - Sent to user
  - Sent to employer (Activation Code)

# REGISTRATION REMINDERS



User IDs valid indefinitely

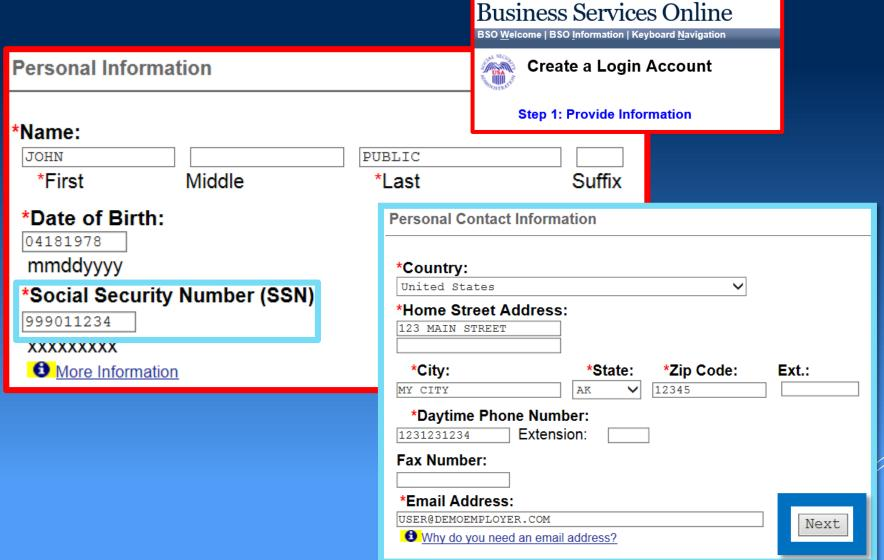
Passwords valid for 90 days

Receive your User ID

For Assistance – Call 1-800-772-6270

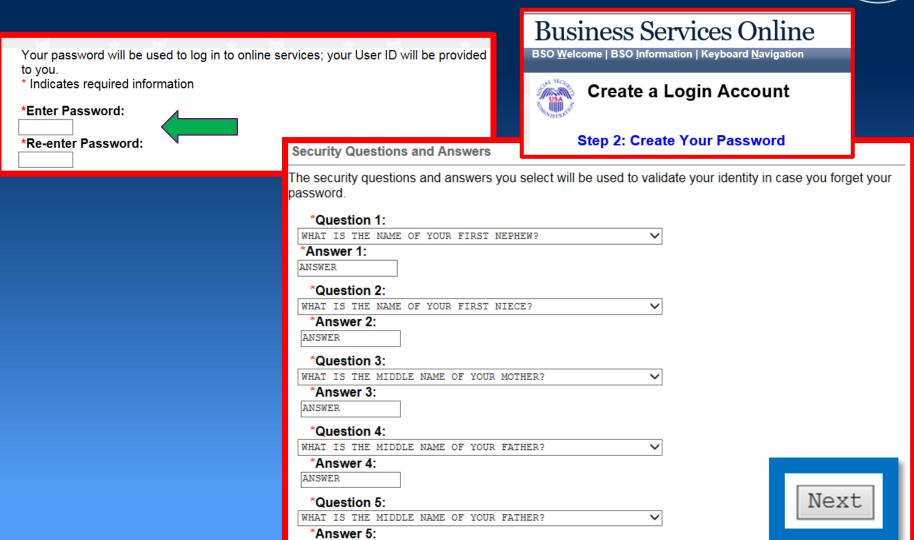
## REGISTRATION PROCESS





# CREATE YOUR PASSWORD





Answer

# PRINT YOUR USER ID



## **Business Services Online**

BSO Welcome | BSO Information | Keyboard Navigation



Create a Login Account

Step 4: Print your User ID

Thank you! You have successfully created a login account.

The User ID below has been assigned to you:



**User ID: WTRSK9NT** 

Please secure this User ID for your future use.

Please secure this User ID for your future use.

You must enter the above User ID and your self-selected Password each time you log in and access online services.

Print a confirmation Receipt

Next

# **REMINDERS FOR TY 2019**



- Employee Tax Rate 6.2%
- Self-Employed Tax Rate 15.30%
- Social Security (OASDI only) Maximum Taxable Earnings \$132,900
- Medicare (HI only) No limit taxable earnings
- January 31st deadline to file W-2s using BSO or to submit paper Form W-2.
- January 31- deadline to distribute Forms W-2 to employee(s)

# SUBMIT, UPLOAD OR PROCESS W-2S AND W-2CS



- Upload EFW2 or EFW2C file
  - Prepared by your software
  - Large or small filers

No forms or tax software required!!!

- W-2/W-2C Online
  - Ideal for small filers or special needs
  - Blank W-2 displayed via Internet
  - W-3/W-3C totaled for your records
  - Name/SSN verification occurs immediately
  - Employee Copies
  - Prefill information you submitted in W-2 Online last year

# REPORT WAGES TO SOCIAL SECURITY



# **Business Services Online**

BSO Main Menu | BSO Information | Contact Us | Keyboard Navigation



### Main Menu

Welcome, JOHN PUBLIC Your password expires on January 19, 2011

## Report Wages To Social Security

Submit, download or process W-2s and W-2cs

View submission status, acknowledge resubmission notices or

Request resubmission extensions

View errors and error notices for wage files and/or wage reports submitted by or for your company

# **ELECTRONIC WAGE REPORTING (EWR)**





## **Electronic Wage Reporting (EWR)**

#### **Reporting Wages to Social Security**



Forms W-2/W-3 Online

Forms W-2c/W-3c Online

Upload Formatted Wage File

AccuWage Online

Warning This tab is not for submitting Forms W-2(c)/W-3(c) created using the other tabs.

#### Submit/Resubmit a Formatted Wage File

You may submit an appropriately formatted electronic file containing annual wage data or resubmit a formatted file that was returned to you for correction. The required file format is described in these Social Security publications.

#### Submit a Special Wage Payments File

You can submit an electronic file that contains special wage payment data as defined in Internal Revenue Service Publication 957.

#### **Submission Status**

#### View Submission Status

Check report status, errors, and notice information for previously submitted wage reports (Forms W-2/W-3).

#### **Employer Report Status**

#### View Employer Report Status

Check wage report status or view errors for reports submitted for your company by a third party.

#### **Resubmission Notice**

If you received a Resubmission Notice, you may use the following link to request a one-time 15-day extension of the deadline:

#### Reguest an Extension to File a Resubmission

- · You will need information from the Notice to request an extension.
- You cannot extend if (a) the file has previously been resubmitted or (b) today is more than 45 days from the date on the Resubmission Notice.

# **BEFORE YOU START (EFW2)**





# **Upload Formatted Wage File**



Before You Start

Name: JOHN PUBLIC

Steps: 1. Before You Start 2. What's in the File? 3. Submit Your File 4. Confirmation

#### 1. Review your file(s) for correct formatting.

We provide AccuWage error-checking software for both W-2 and W-2c wage report formats. Reviewing your file with this software program can prevent it from being rejected and returned.

What does this application check?
Which errors are most critical to fix?

AccuWage Application



# WHAT'S IN THE FILE? (EFW2)



0				
Name	e: JOHN PUBLIC			What's in the File?
Steps	: 1. Before You Start	2. What's in the File?	3. Submit Your File	4. Confirmation
Whic	h of the following is th	e best description of the	wage report(s) in y	our file?
•	New W-2s/W-3s for Tax	Year 2016 or previous tax	year (EFW2)	
0	New W-2cs/W-3cs to co	rrect mistakes on previous	ly processed W-2 form	ms (EFW2C)
0		errors that prevented SSA received a Resubmission		reviously submitted file
	you received a Recon	ciliation letter? e because I received a letter	saying the money amo	ounts reported to the IRS (94

Continue



# **SUBMIT YOUR FILE (EFW2)**

# Name: JOHN PUBLIC Steps: 1. Before You Start 2. What's in the File? 3. Submit Your File 4. Confirmation Choose your file by using the Browse button. Then, click the Submit button to upload your file. Choose file: Submit Your File 4. Confirmation Browse...

# CONFIRMATION – YOUR FILE WAS RECEIVED (EFW2)



#### Confirmation - Your File Was Received

Name: JOHN PUBLIC

Steps: 1. Before You Start 2. What's in the File? 3. Submit Your File 4. Confirmation

Your submission was successful. Use your browser menu to save or print this acknowledgment of receipt for your records, as proof of your filing date, and to keep a record of the Wage File Identifier for checking the processing status.

Receipt Date: 01/07/2017 02:55 PM Eastern Standard Time Wage File Identifier (WFID): KWB495



Submitter (EIN): 112222222 Your File Name: fileUpload.txt

File Size: 3,383 bytes (3.3 Kb)

Assigned File Name: 12ACEA7B851EDB93\_2011KVZ24001



Social Security Online

## **Business Services Online**

www.socialsecurity.gov

**BSO Main Menu** 

BSO Information | Keyboard Navigation

Logout



## **Electronic Wage Reporting (EWR)**

#### **Reporting Wages to Social Security**

Forms W-2/W-3 Online

Forms W-2c/W-3c Online

Upload Formatted Wage File

AccuWage Online

#### Create/Resume Forms W-2/W-3 Online

- Create (fill in the form), save, print and submit Forms W-2 and W-3 with up to 50 forms W-2 per W-3. There is no limit on the number of Forms W-3 an employer can submit, even for the same Employer Identification Number (EIN).
- Up to 50 Forms W-3 can be saved at a time to be resumed/submitted at a later date. Each Form W-3 can have up to 50 Forms W-2 associated with it.
- A pre-submission PDF is provided to print the Forms W-2 for distribution to the employees and for the employer review.
- Read the <u>list of restrictions</u> to determine whether you can use Forms W-2/W-3 Online.

#### Save (or Print) Submitted W-2 Report(s)/PDF to Your Computer

A printable final PDF version of a wage report created and submitted using Forms W-2/W-3 Online can be saved to your computer. The final PDF(s) are available for download for only 30 days from the date of submission.

# W-2 ONLINE FACSIMILE



SECURITY OF THE PROPERTY OF TH	orms W-2/W-	3 Online				
Steps:	1 Employer Information	2 Form(s) W-2	③ W-2 List	W-3 Preview	Print & Review	6 Sign & Submi
SAL SECURITY OF THE PARTY OF TH	<b>9</b> Enter W-2 In	formation				
You are	currently working on W-2 nu	mber: 1 of 50.				
Fields mark	ked with an asterisk ( * ) MUST be co	ompleted.				
	yee's social security number 0 - 6789	For official use only OMB No. 1545-0008				
<b>b</b> Employer	r identification number 22	·	1 Wages, tips, 6 \$ 1,234.00	other compensation	2 Federal income \$ 345.00	tax withheld
' '	er's name, address, and ZIP code		3 Social securit	y wages	Social security	tax withheld
DEMO EMI 123 MAIN : MY CITY, N	STREET		5 Medicare wag	ges and tips	6 Medicare tax wi	ithheld
			7 Social securit	y tips	8 Allocated tips \$	
<b>d</b> Control n	number		9 Not Applicab	le	10 Dependent ca	re benefits

# W-2 ONLINE FACSIMILE



Employee's first name, middle initial, last name and suffix     * First: JOHN     Middle:     * Last: PUBLIC     Suffix:	11 Nonqualified plans Section 457 distributions or contributions  \$	12a Code: \$
# Country: United States  Address line 1: 1 MAIN STREET  Address line 2:	Statutory Retirement Third-party employee plan sick pay	12b Code:
* City: MY CITY  U.S. address or a foreign address  * State/Province: MD  * ZIP/Postal code: 21207 ZIP Ext. (U.S.only):	Description(1):  Amount(1):  Description(2):  Amount(2):  Description(3):	12c Code:
15 Employer's 16 17 State ID number State wages, tips, etc. State income ta	Amount(3): \$ 18 19 Local wages, tips, etc.	20 bme tax Locality na
\$ 200.00 \$ 1,000.00 \$ L	\$ 100.00 \$ 500.00 \$ \$ \$	
Save and Create a New W-2 >>	Save and Go to Next W-2 >>	Save and Go to W-2 List >>



eps:	PS: 1 Employer Information		Porm(s) W-2		③ W-2	List 4 w	/-3 Previe
Ensure that the	information on	this Submission your Form(s) W-2 for this er	mployer <u>reconciles</u> with the total Service.	of Forms 941,	943,		
To edit this dat	a, please <u>Return</u>	to W-2 List and select the W	I-2 you need to edit.				
a Control num	ber	For official use only OMB No. 1545-0008					
<b>b</b> Kind of paye	941 - Re	gular	1 Wages, tips, other compensation \$1,234.00		2 Federal income tax withheld \$345.00		
Kind of empl	oyer None A	pply	3 Social security wages	\$0.00	4 Social security tax withheld \$0.00		
c Total numbe		d Establishment number	5 Medicare wages and tips	\$0.00	6 Medicare tax withheld \$0.00		
e Employer identification number 11-2222222		7 Social security tips	\$0.00	8 Allocated tips \$0.00			
	Employer's name, address, and ZIP code  DEMO EMPLOYER 123 MAIN STREET MY CITY, MD 12345		9 Not Applicable		10 Dependent care benefits \$0.00		
123 MAIN STF			11 Nonqualified plans	\$0.00	12a Deferred compensation \$0.00		
		13 For third-party sick pay us	se only	12b Not Applicable			
			14 Income tax withheld by pa				
h Other EIN us	sed this year		Note: The state and local tots state and local data you enter reporting to your state and yo totals, you may enter your ovaffecting the amounts on the information and will not for You must check here to confithis Form W-3.	red on the Fo our state has o on totals using Forms W-2. S rward it to an	your state's rules with social security y y State or lo		
15 State Emp	lover's state ID	number	16 State wages, tips, etc.	I Agree	7 State income tax		
15 State Employer's state ID number		\$ 200.00 18 Local wages, tips, etc.	1	\$ [1000.00] 9 Local income tax			
Contact persor			\$ 100.00		\$ [500.00		
E-mail address	JOHN PU	IBLIC	1231231234 Fax number				





#### Forms W-2/W-3 Online

Steps:

1 Employer Information

Porm(s) W-2

W-2 List

4 W-3 Preview

6 Print & Review

6 Sign & Submit

Submission Confirmation

#### **6** Print Unsubmitted Form(s) W-2/W-3 for Review

- Print the PDF file below to review your unsubmitted Form(s) W-2 and W-3. We recommend that you right click the "Print Unsubmitted ..." link and use the "Save Target As ... " option to save the Unsubmitted forms to your hard drive for review.
- Once you have reviewed your Form(s) W-2 and W-3, give copies to your employees. Ask them to review the information before you submit the final Form(s) W-2 to Social Security. Please note that the PDF provided is for printing and record keeping purposes, to be provided to your employees.
- If you need to change any W-2 information, please select the "Return to W-2 List" button.
- When you believe the W-2 information is accurate, you can continue to the "Sign & Submit" step.
- · Check with the IRS for online filing deadlines.

#### Your Unsubmitted Copy

Your unsubmitted work has been saved for future use.



Print Unsubmitted W2/W3 277133122.tmp



What's in this PDF?

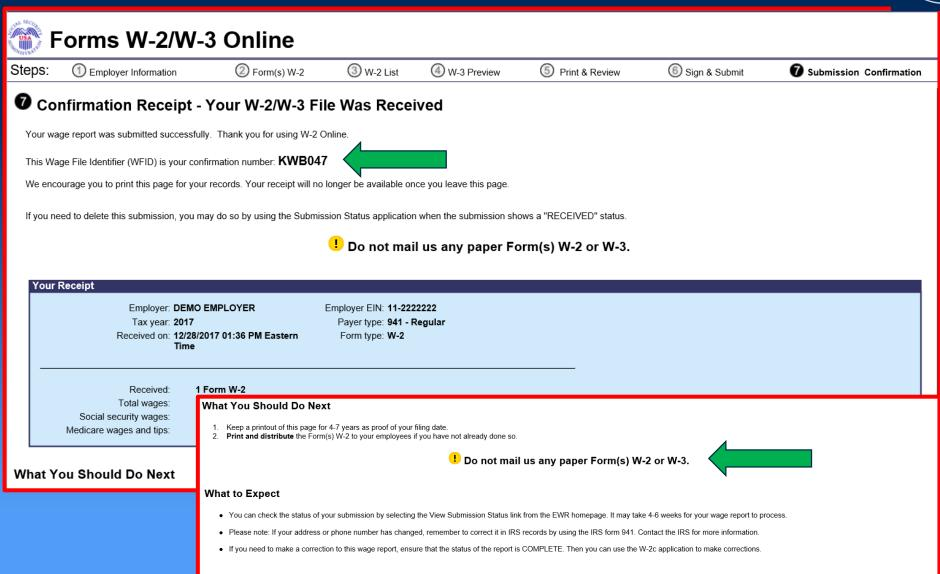
Problems Printing Form(s) W-2?

Save and Quit

<< Return to W-2 List

Continue >>





Print this Page

Go to Save Official PDF >>





#### Forms W-2/W-3 Online

Steps: 1 Employer Information Porm(s) W-2

W-3 Preview W-2 List

6 Print & Review

6 Sign & Submit

Submission Confirmation





- Save the official PDF file below to your hard drive so that you can reference it later.
- . Once you have closed this session, the file will only be available for 30 days. Saving it to your hard drive will allow you to reference it later.

#### Save Your Official Copy

\*Important: Save an official copy of the submitted file on your computer\*

Please note that the PDF provided is for printing and record keeping purposes, to be provided to your employees.

This file will be available online until 01-27-2018.

To save the file below to your hard drive, please right click the file name and use the "Save Target As ..." option.



KWB047.pdf (Final)



What's in this PDF?

Problems Printing Form(s) W-2?

! Do not mail us any paper Form(s) W-2 or W-3.

**EWR Home** 

View Unsubmitted Reports

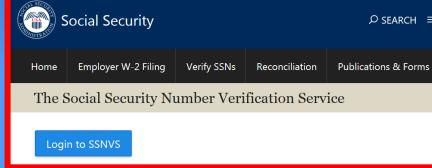
Start a New Report

# WHAT IS THE SOCIAL SECURITY NUMBER VERIFICATION SERVICE (SSNVS)?



- Allows employers to verify the name and SSN of a hired employee with Social Security (SSA) over the Internet
- Cannot be used for tax filing purposes
- Only tells you if name & Social Security Number match SSA's records – not identity
- 4 possible "No-Match Codes" returned

Provides an indicator if Social Security Number belongs to a deceased person



# SECURITY OF THE SECURITY OF TH

## TWO METHODS FOR USING SSNVS

- Direct keying to SSNVS website
  - Key up to 10 names/SSNs with immediate results
  - Can key multiple screens
- Upload file
  - Can upload up to 250,000
     SSNs per file
  - Next business day results

Welcome, MARY VALIDATOR
Your password expires on May 13, 2009

Report Wages To Social Security
Submit, download or process W-2s and W-2cs
View submission status, acknowledge resubmission notices or
Request resubmission extensions
View errors and error notices for wage files and/or wage reports submitted by or for your company

Social Security Number Verification Service
Request online SSN verification, or
Submit files for SSN verification
Submit or update a Business Taxpayer Information form to receive form 1099 for work related to claimant representation

## SSN VERIFICATION PAGE



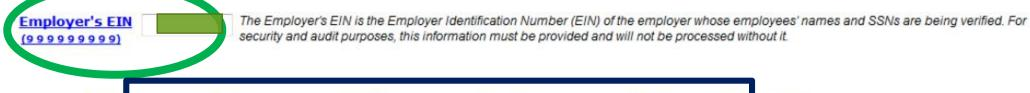
#### SSN Verification

#### Name: MARY VALIDATOR

Please enter the following information for each employee you would like to verify. Mandatory fields are indicated by an \*. Field specific help is available by selecting the underlined links below.

#### Please Note:

- Effective 09/24/11, gender is no longer used as part of the SSN verification process.
- All verified, unverified and deceased records will be returned.
- In the event SSNVS may not be able to process your request, you will be given two (2) options:
  - Overnight Processing saves the data you entered to a file for overnight processing and displays a confirmation number on the Confirmation page that you will need to check the status of your request
  - o BSO Main Menu cancels the request and any data you entered on the SSN Verification form is not saved



\*<u>SSN</u> (9999999 \* First Name

Middle Name \* Last Name

Suffix

Date of Birth (MMI DYYYY)

.

Submit

# SSN VERIFICATION RESULTS



#### SSNVS Help

Employer's EIN: 01000000

Records Submitted: 4

Failed: 4

/elified Records:

010000000 Name: JOHN BENT

The following table displays your: for verified records and records w

Verify More SSNs What to do if an SSN fails to verify Field Office Locator . Failed - Data does not mat

- Deceased Data matches information line at 1-800-7
- · Verified Data matches S

Results	S S N 999999999	First Name	Middle Name	Last Name	Suffix	Date of Birth MMDDYYYY	Verification Results
Failed	449490703	KELLEY	RAE	REYNOLDS	-	10201965	<u>1</u>
Failed	085767000	SYLVESTER	-	WILLIAMS	-	08031955	1
Failed	309902002	THOMAS	EDWARD	NIESE	-	02201978	1
Failed	240215300	MELISSA	CAROL	MILLER	-	05271977	<u>5</u>

	Verification Results				
Code	Description				
1	SSN not in file (never issued).				
5	Name does not match; DOB not checked.				



# POSSIBLE MISMATCH CODES



#### **VERIFICATION CODES**

- 1 = SSN not in file (never issued to anyone)
- 3 = Name and SSN match; DOB does not match
- 5 = Name and SSN does not match, DOB not checked
- 6 = have employee contact the local Social Security office for more information

#### **DECEASED (PER SSA RECORDS)**

If Social Security records indicate any of the names and SSNs submitted for verification belonged to deceased individuals, the page will display a table with the information pertaining to these requests.

# WHAT TO DO IF AN SSN FAILS VERIFICATION



Compare submitted information

Ask employee to verify the information/View SSN card

Ask employee to check with local Social Security office

Document your efforts

# **SSNVS REMINDERS**



- A mismatch is not a basis, in and of itself, for you to take any adverse action against an employee, such as laying off, suspending, firing, or discriminating.
- Company policy should be applied consistently to all workers.
- Any employer that uses the mismatch information to take adverse action against a worker may violate State or Federal law.
- The information from SSNVS does not make a statement regarding a worker's immigration status.

# SSA IS HERE TO HELP



- www.ssa.gov/employer
- General Wage Reporting Questions 1-800-772-6270 or by email at employerinfo@ssa.gov
- BSO technical Help 1-888-772-2970 or by email at <u>bso.support@ssa.gov</u>
- Employer Services Liaison Officers (ESLO)
- Social Security Administration Website
- Business Services Online Registration Tutorial Video
- Electronic filing W-2 Handbook

# EMPLOYER CORRECTION REQUEST NOTICE





Home

Employer W-2 Filing

Verify SSNs

Reconciliation Publications & Forms

**Employer Correction Request Notice** 

#### Employer Correction Request Notices (EDCOR)

The Social Security Administration (SSA) is committed to maintaining the accuracy of earnings records used to determine benefit amounts to ensure customers get the benefits they have earned.

Recently, we began mailing informational notifications to businesses and third parties, who submitted wage and tax statements (Form W-2) that contain name and Social Security number (SSN) combinations that do not match our records. There are a number of reasons why reported names and SSNs may not agree with our records. We encourage employers and third party submitters to register for Business Services Online (BSO) to ensure the accuracy of wage reporting.

On this page are resources and free online tools to assist you in viewing and correcting your records.

Beginning in spring 2019, we will notify each employer with at least one W-2 form where the name and SSN do not match our records and that corrections are needed.

#### Sample of the notices

> Step-by-step instruction to find and resolve errors

> Frequently Asked Questions

#### **Business Services Online**

By selecting this link, you can:

- Log In
- · Register or;
- Complete Phone Registration

#### **Business Services Online (BSO)**

**Hours of Operation** 

Monday - Friday: 5 AM - 1 AM ET Saturday: 5 AM - 11 PM ET

Sunday: 8 AM - 11:30 PM ET

#### About W-2 Filing

> Before You File



Electronic W-2/W-2c Filing Handbook

Helpful Government Resources

FIRE (1099) Filing Information Returns Electronically



# EMPLOYER CORRECTION REQUEST NOTICE



Step-by-step instructions of the errors

Pood instructions of the notices

Our

Step-by-step instruction to find and resolve errors

- 1. Read instructions A or view an instructional video on how to register for BS
- Read instructions A or view an instructional video on how to input your Activation code in BSO.
- Read instructions on how to use our Social Security Number Verification Service.
- 4. To learn how to find errors in BSO, read the following instructions:
  - Employers instructions
  - Third-party submitters instructions

Instructional videos will be provided soon.

- 5. Work with your employee to resolve the error. We have provided a Sample Social Security Number Verification Service (SSNVS) letter to give to employees.
- 6. Read instructions on how to fix errors using W-2c. An instructional provided soon.

> Before You File

**Customer Support** 

Electronic W-2/W-2c Filing Handbook

Helpful Government Resources

FIRE (1099) Filing Information Returns Electronically

Electronic Wage Reporting Web Service (EWRWS)

Employer W-2 Filing

#### V-2 Filing Assistance

necklist for W-2 Online Filing

cuWage Online

pecifications for Filing Forms W-2 and W-2c Electronically (EFW2/EFW2C)

Paper Forms W-2 & Instructions

If You're Self-Employed 📥

Frequently Asked Questions

Ask a Wage Reporting Expert

Tax Forums and Speaking Engagements

E-Verify - U.S. Citizenship and Immigration Services

**Customer Support** 

**Employer Feedback** 



# EMPLOYER CORRECTION REQUEST NOTICE



## **NOTICE MAILING DATES:**

April 2019 - Employers who file electronically.

 September 2019 - paper filers and any electronic filers that were missed in first mailing.

3<sup>rd</sup> party submitters will not receive a notice.

# ESLOS ACROSS THE NATION PAGE 1



Boston - CT, ME, MA, NH, RI, VT

Regina Bachini

617-565-2895 / Fax: 617-565-4814

Regina.Bachini@ssa.gov

New York - NJ, NY, PR, VI

Elizabeth Roback

212-264-1462 / Fax: 215-597-2071

NY.RO.CPS.ESLO@ssa.gov

Philadelphia – DE, DC, MD, PA, VA, WV

**TBD** 

212-264-1462 / Fax: 215-597-2071

NY.RO.CPS.ESLO@ssa.gov

Kansas City – IA, KS, MO, NE

Dallas – AR, LA, NM, OK, TX

Kelli Chappelow

816-936-5657 / Fax: 816-936-5951

KC.MO.RO.CPS.ESLO@ssa.gov

Kelli.Chappelow@ssa.gov

Denver - CO, MT, ND, SD, UT, WY

**Armond Joseph - Yvonne Candelaria (back-**

up)

206-15-2229 / Fax: 206-615-2643

SEA.RO.CPS.ESLO@ssa.gov /

Yvonne.Candelaria@ssa.gov

Atlanta – AL, FL, GA, KY, MS, NC, SC, TN

Kirk Jockell

404-562-1315 / Fax: 404-562-1313

Kirk.Jockell@ssa.gov

# ESLOS ACROSS THE NATION PAGE 2



San Francisco – AZ, CA, GU, HI, NV, AS

**Rey Arquero** 

510-970-8247 / Fax: 702-248-8732

SF.CA.RO.CDPS.ESLO@SSA.GOV

Chicago – IL, IN, MI, MN, OH, WI

**Janet Gioffre** 

866-530-7818 X10854 / Fax: 440-245-3904

CH.RO.CRSISSI.ESLO@ssa.gov

Seattle – AK, ID, OR, WA

Armond Joseph – Stephanie Winker (back

up)

206-615-2229 / Fax: 206-615-2643

SEA.RO.CPS.ESLO@ssa.gov

Stephanie.A.Winker@ssa.gov

# **QUESTIONS?**



